

FLIR GRASSHOPPER®3 GIGE VISION







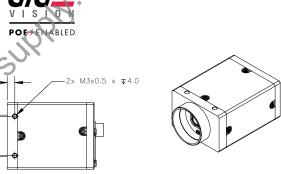


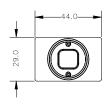
HIGH PERFORMANCE CCD + CMOS

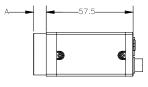
The Grasshopper3 GigE POE camera line combines large format, high resolution, CCD and CMOS sensors, with the flexible capabilities of GigE Vision and Power over Ethernet for optimal imaging performance and long cable length. It is ideal for a wide variety of demanding applications including flat panel inspection, 3D measurement, ophthalmology, life sciences and intelligent traffic systems.

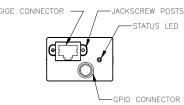
KEY FEATURES

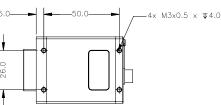
- Large format sensors for exceptional imaging performance
- Power Over Ethernet for simplified setup and maintenance
- FPGA and frame buffer-based architecture for optimal reliability













Specifications

Model	Version	MP	Imaging Sensor
GS3-PGE-23S6C-C GS3-PGE-23S6M-C	Color Mono	2.3 MP	■ Sony IMX174, 1/1.2", 5.86 µm ■ Global shutter ■ 45 FPS at 1920 x 1200
GS3-PGE-50S5C-C GS3-PGE-50S5M-C	Color Mono	5.0 MP	■ Sony ICX625, 2/3", 3.45 μm ■ Global shutter ■ 15 FPS at 2448 x 2048
GS3-PGE-60S6C-C GS3-PGE-60S6M-C	Color Mono	6.0 MP	■ Sony ICX694, 1", 4.54 µm ■ Global shutter ■ 13 FPS at 2736 x 2192
GS3-PGE-91S6C-C GS3-PGE-91S6M-C	Color Mono	9.1 MP	■ Sony ICX814, 1", 3.69 µm ■ Global shutter ■ 9 FPS at 3376 x 2704
GS3-PGE-91QS6C-C GS3-PGE-91QS6M-C	Color Mono	9.1 MP	■ Sony ICX814, 1", 3.69 µm ■ Global shutter ■ 18 FPS at 3376 x 2704

Imaging Performance (EMVA 1288)	See the <u>Imaging Performance Specification</u> , which includes quantum efficiency, saturation capacity (full well depth), read noise, dynamic range and signal to noise ratio.		
A/D Converter	14-bit (10- and 12-bit GS3-PGE-23S6)		
,	,		
Video Data Output	8, 12, 16 and 24-bit digital data		
Image Data Formats	Mono8, Mono12, Mono16 (all models) RGB, YUV411, YUV422, YUV444, Raw8, Raw12, Raw16 (color models)		
Partial Image Modes	Pixel binning and region of interest (ROI) modes		
Image Processing	Gamma, lookup table, hue, saturation, and sharpness		
Shutter	Global shutter; Automatic/manual/one-push/extended shutter modes		
	See product webpage for specific model's range		
Gain	Automatic/manual/one-push modes		
	See product webpage for specific model's range		
Gamma	0.50 to 4.00, programmable lookup table		
White Balance	Automatic/manual/one-push modes		
High Dynamic Range	Cycle 4 gain and exposure presets		
Color Processing	On-camera in YUV or RGB format, or on-PC in Raw format		
Digital Interface	Gigabit Ethernet interface with screw locks for camera control, data, and power; Power over Ethernet		
Transfer Rates	10/100/1000 Mbit/s		
GPIO	8-pin Hirose HR25 GPIO connector for power, trigger, strobe, PWM, and serial I/O, 1 opto-isolated input, 1 opto-isolated		
GPIO	output, 2 bi-directional I/O pins		
External Trigger Modes	Standard, bulb, low smear (CCD models), overlapped, and multi shot trigger modes		
Image Buffer	128 MB frame buffer		
Memory Channels	2 user configuration sets for custom camera settings		
Flash Memory	2 MB non-volatile memory		
Dimensions	44 mm x 29 mm x 58 mm excluding lens holder, without optics (metal case)		
Mass	90 grams (without optics or tripod mounting bracket)		
Power Consumption	Power over Ethernet; <4.7 W		
Machine Vision Standard	GigE Vision v1.2		
Camera Control	Via FlyCapture SDK or third party software		
Camera Updates	In-field firmware updates		
Lens Mount	C-mount		
Temperature	Operating: 0° to 50°C; Storage: -30° to 60°C		
Humidity	Operating: 20 to 80% (no condensation); Storage: 20 to 95% (no condensation)		
Compliance	CE, FCC, KCC, RoHS		
Operating System	Windows, Linux (32- or 64-bit)		
Warranty	3 years		
· ·	1 .		

FLIR Integrated Imaging Solutions

CANADA

12051 Riverside Way Richmond, BC, Canada V6W 1K7

T: +1 866.765.0827 (toll free) T: +1 604.242.9937 F: +1 604.242.9938 E: mv-sales@flir.com www.flir.com/iis

T: +1 866.765.0827 (toll free) E: mv-na-sales@ptgrey.com

EUROPE

T: +49 7141 488817-0 F: +49 7141 488817-99 E: mv-eusales@flir.com

CHINA

T: +86 10 8215 9938 F: +86 10 8215 9936 E: mv-chinasales@flir.com

E: mv-asiasales@ptgrey.com

For a full list of international distributors and offices visit www.flir.com/contact-us

©2017 FLIR® Integrated Imaging Solutions Inc. All rights reserved. Names and marks appearing on the products herein are either registered trademarks or trademarks of FLIR® Systems, Inc. and/or its subsidiaries.

